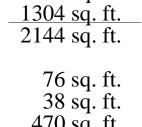
THE BAYVIEW

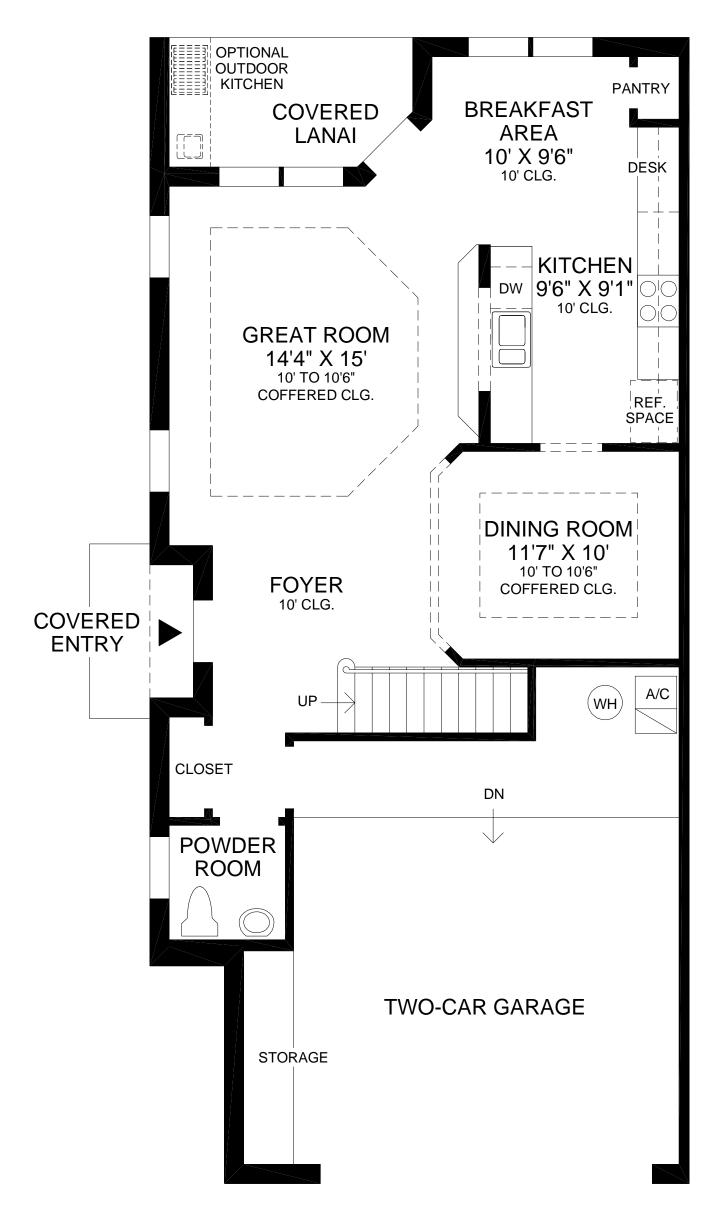
First Floor Second Floor Air Conditioned Living Area

Covered Lanai **Covered Entry** Garage Total



840 sq. ft.

<u>470 sq. ft.</u> 2728 sq. ft.





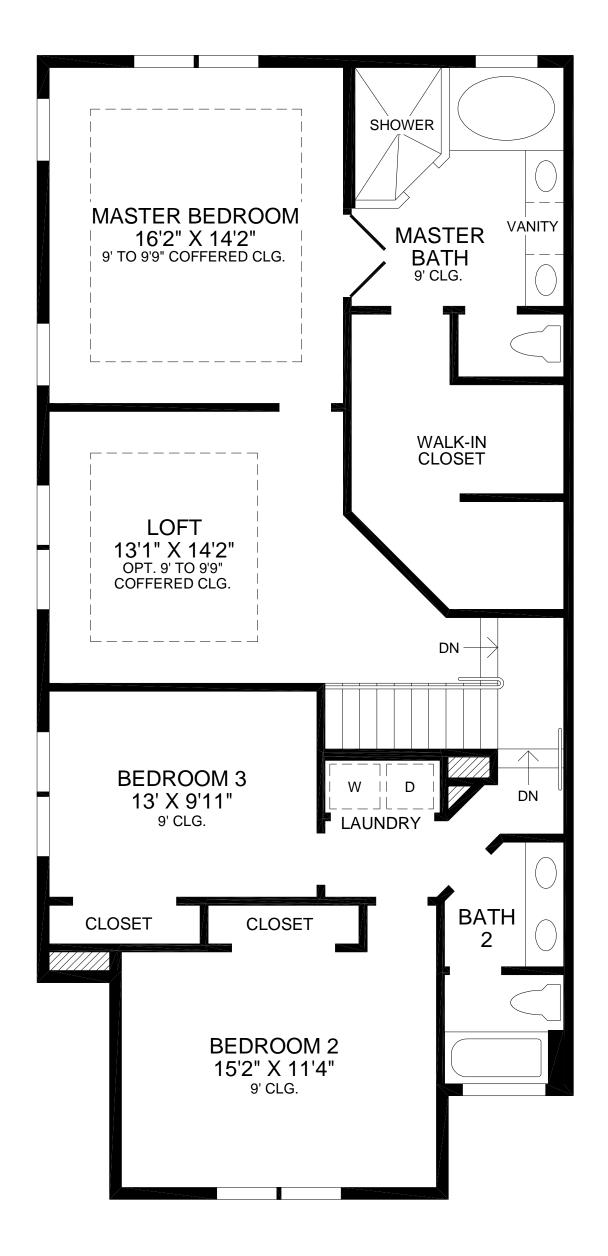
FIRST FLOOR

The entry level includes a gracious foyer which leads to a spacious great room and dining room. The well-equipped kitchen opens to a separate breakfast area with access to the covered lanai. Other highlights include a conveniently located powder room and two-car garage.

All dimensions are approximate, shown to the maximum dimensions of each room, and are subject to field variation. Dimensions should not be used to calculate room square footage. Some windows, exterior features, ceiling heights, and floor plans may vary with elevations. Features may also vary from community to community. Please consult a Sales Representative for details. Options purchased must be specified in exhibit B.



DRAFT



SECOND FLOOR

The master bedroom suite features a large walk-in closet and luxurious master bath complete with a dual-sink vanity with make up area, Roman tub, separate shower, and private water closet. Other features include two additional bedrooms, one bath, and separate laundry area.



The floor plans and elevations of *Toll Brothers* homes are copyrighted. We have enforced and will continue to enforce our federal copyrights to protect the investment of our home buyers.